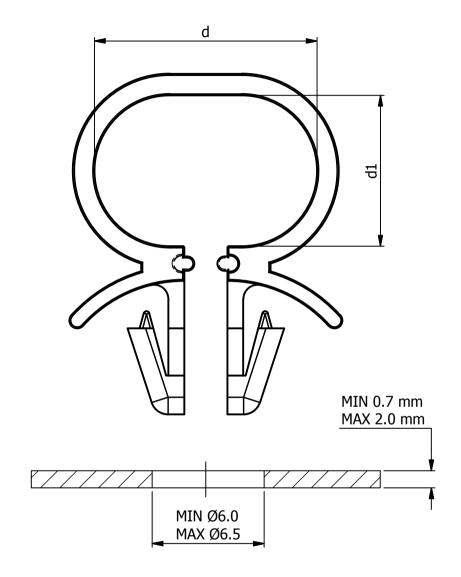

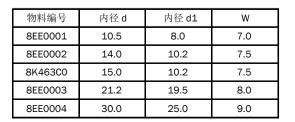
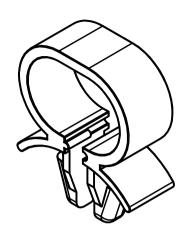
THIS DOCUMENT IS THE PROPERTY OF SINOHUA ENGINEERING SOLUTIONS. THE CONTENTS ARE CONFIDENTIAL AND CONSTITUDE TRADE SECRETS PROPRIETARY TO SINOHUA ENGINEERING SOLUTIONS. NEITHER THIS DOCUMENT NOR ITS CONTENT SHALL BE DISCLOSED TO ANY UNAUTHORIZED PERSON, COPIED OR PUBLISHED WITHOUT SINOHUA ENGINEERING SOLUTIONS PRIOR WRITTEN CONSENT.











	UNLESS OTHERWISE STATED				
	ALL DIMENSIONS IN mm LINEAR TOLERANCE				DO NOT SCALE
					THIRD ANGLE PROJECTION
	SIZE 0-10mm 10-30mm 30-50mm 50-100mm	(0) ±0.5 ±0.5 ±0.5	±0.30	(0.00) ±0.10 ±0.15 ±0.20 ±0.25	+
	100-200mm 200-300mm 300-500mm +500mm	±0.8 ±1.5 ±2.0 ±3.0 ±5.0	±0.80 ±1.20 ±2.00	±0.25 ±0.40 ±0.80 ±1.00 ±1.50	ANGULAR TOLERANCE ±0.5 DEGREES UNSPECIFIED RADII 0.25mm DRAFT ANGLE 0.5 DEGREES DIMENSIONS IN BRACKETS ARE IN INCHES FOR REFERENCE ONLY
	ORG.SCALE	NTS			CREATE DATE. 19 May 2016

MATERIAL NYLON

SEE TABLE

TITLE

CABLE CLAMP, CLOSED LOOP

DWG.No.

110810-1

1